


Aspects of joint protection

Dorottya Szabó Pécs University Medical School Sportmedicine Center

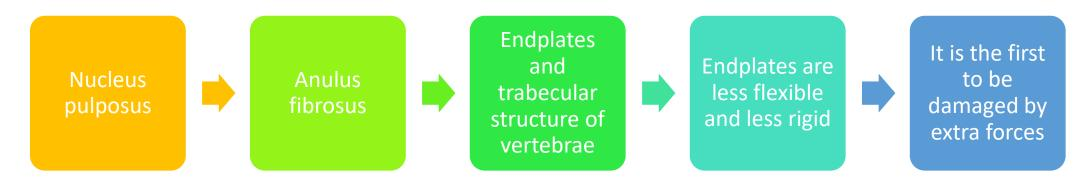


Forces acting on the vertebrae - compressive forces, compression



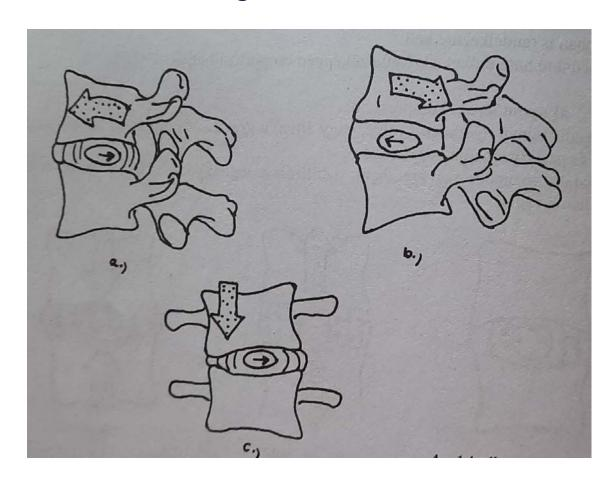
Axial compressive forces:

- Gravitational force, active and passive tension of muscles, ligaments
- Discus intervertebralis provides stability



Aspects of joint protection

Forces acting on the vertebrae



Bending forces

- Compression + torsion
- Flexion : front compression + back tension increases
- Extension: compression at the back + tension increases at the front
- Lat.flexion: same side compression + opposite side extension increase



Aspects of joint protection

Forces acting on the vertebrae

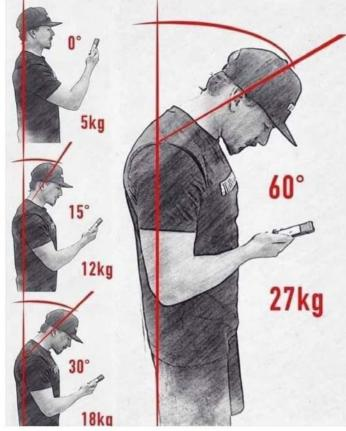
Torsion forces

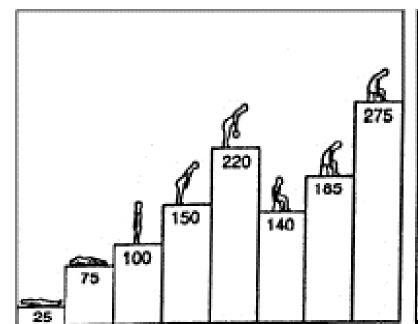
- Arise during axial rotation
- Stability is provided by the intervertebral discs (mainly the anulus fibrosus) and the small joints
- The potential for rotation decreases from the top down
- Only anulus fibrosus in the lumbar region, therefore destruction is common in this region
- The potential for injury is even greater when torsional forces are combined with compressive and bending forces

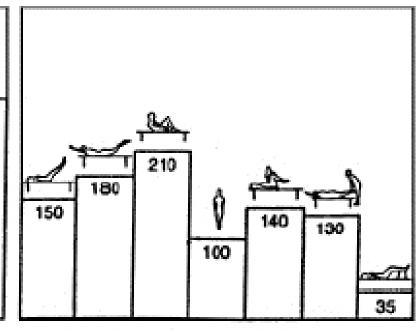
Shearing forces

- Upper vertebra would slide in a straight direction relative to the lower vertebra
- Prevented by small joints and intervertebral disc

Ízületvédelem szempontjai








Various positions



Positions and exercises









Thank you for attention!